VAT: BE 0454.276.239 www.daidalospeutz.be





NOISE LAB TEST REPORT Number A-2022LAB-052-6-45019_E

Customer: Indetex

> Rue du Mont Gallois 58 7700 Mouscron Belgium

Client: Contacts: Philippe Debie

Noise lab: Els Meulemans

Tests: Measurement of sound absorption in the reverberation room

Product name: Imola - 200% pleated - G100 mounting

Normative references:

NBN EN ISO 354:2003 Acoustics - Measurement of sound absorption in a reverberation room

NBN EN ISO 11654:1997 Acoustics - Sound absorbers for use in buildings - Rating of sound absorption

NBN ISO 9613-1:1996 Acoustics - Attenuation of sound during propagation outdoors -

part 1: Calculation of the absorption of sound by the atmosphere

ISO 12999-2:2020 Acoustics - Determination and application of measurement uncertainties in building acoustics

Part 2: Sound absorption

To perform the above measurements, the laboratory of Daidalos Peutz is accredited by BELAC, "The Belgian Accreditation Body", under the certificate nr N°451-TEST. The activities covered by this accreditation certificate are covered by the EA MLA.

BELAC is a signatory of all existing multilateral agreements and recognition agreements of International Laboratory Accreditation Cooperation (ILAC). In this way, reports issued by BELAC accredited bodies are internationally accredited.

Date and reference of the request: 20/05/2022 2022LAB-052 Date of receipt of the specimen(s): 31/03/2023 6 Date of construction: 3/04/2023 3/04/2023 Date of tests: Date of preparation of the test report: 7/04/2023

The measurements were carried out at Daidalos Peutz Laboratory for Acoustics at Hooglede, see appendix 1 This test report together with its annexes contains: pages and must be multiplied only in its entirety

Technical Manager,

Paul Mees

Laboratory Engineer,

Micenth Els Meulemans

VAT: BE 0454.276.239 www.daidalospeutz.be





Report no.: A-2022LAB-052-6-45019_E

NOISE LAB TEST REPORT Number A-2022LAB-052-6-45019_E

MEASURING EQUIPMENT

<u>Signal</u>

Brüel & Kjaer - 4292 : Omni Power Sound Source

Microphone system:

Brüel & Kjaer - 4189-L-001: 1/2" free field microphone prepolarized, inclusive 2669L TEDS

Brüel & Kjaer - 4189 : 1/2" free field microphone, 6Hz to 20kHz, prepolarized

Brüel & Kjaer - 2669 : 1/2" microphone preamplifier

Brüel & Kjaer - 4231 : Sound calibrator 94&114dB SPL-1000Hz, Fulfils IEC 60942(2003)Class1

Number of source positions: 2 (Different sound source positions at least 3m apart.

Number of microphone positions for each source position:

Number of measured decays curves:

8 The measurements shall be made with different microphone positions which are at least 1,5m apart, 2m from any sound source and 1m from

Total number of measurements with different positions any room surface and the test specimen.)

for microphone & source: 16

Signal processing

Brüel & Kjaer - 2716C : Power amplifier

Brüel & Kjaer - 3050-A-6/0: Signal generator, 6-ch. Inputmodule LAN-XI

Brüel & Kjaer - 3160-A-042: Signal generator, 4/2-ch. Input/output module LAN-XI

Brüel & Kjaer: PULSE Labshop Version 13.5

A PC with all necessary software

Reverberation room

Dimensions of the room: Total volume: 298,3 m³

 Length:
 9,99 m

 Width
 4,97 m

 Height
 5,98 m

 Volume door opening :
 1,32 m³

 Total area:
 279,9 m²

 $I_{max} = 12,65 \text{ m} < 1,9 \text{ V}^{1/3}$

In order to improve the diffusivity, the use of diffusers is necessary

The test specimen shall have a maximum area of 15,62 m², which depends on the room volume







NOISE LAB TEST REPORT Number A-2022LAB-052-6-45019_E

TEST METHOD

The tests were conducted in accordance with the provisions of the test method EN ISO354:2003. A detailed description of the test set up has been given in the figures of annex 1 of this report.

The measurement method can be simply descibed as follows:

Essence of the test is in measuring of the reverberation time in the empty reflecting room and in the same room with the test sample inside it. The sound-absorption properties of a material depend on how the material is mounted during the test. Annex B of ISO 354:2003 specifies several different standard mountings that shall be used during a test for sound absorption. Normally a test specimen is tested using only one of the specified mountings.

From these reverberation times, the equivalent sound absorption area of the test specimen, is calculated by using Sabine's equation. Measurement is carried out in ranges of 1/3 octave and interval from 100Hz to 5000Hz.

The equivalent sound absorption area of the empty reverberation room, A1, in square metres, shall be calculated using the formula (1):

$$A_1 = 55,3 \text{ V} / (c_1 T_1) - 4 \text{Vm}_1$$

 $[m^2]$ (1)

The equivalent sound absorption area of the reverberation room containing a test specimen, A2, in square metres, shall be calculated using the formula (2):

$$A_2 = 55,3 \text{ V} / (c_2 T_2) - 4 \text{Vm}_2$$

 $[m^2]$ (2)

The equivalent sound absorption area of the test specimen, AT, in square metres, shall be calculated using the formula (3):

$$A_T = A_2 - A_1 = 55,3 \text{ V } (1/c_2T_2-1/c_1T_1) - 4\text{V}(m_2-m_1)$$

 1^2] (3)

The sound absorption coefficient of a plane absorber or a specified array of test objects shall be calculated using the formula (4):

	$\alpha_S = A_T / S$		[4)		
whereas:	A_1	=	The equivalent sound absorption area of the empty reverberation room in square metres		
	A_2	=	The equivalent sound absorption area of the reverberation room containing a test specimen in square metres		
	V	=	volume, in cubic metres, of the empty reverberation room [m³]		
	c_1,c_2	=	the propagation speed of sound in air, in [m/s], calculated using the formula		
			(in function of the temperature in the room during the test) c=331 + 0,6 t with t= the air temperature in degrees Celsius for temperatures in the range of 15°C to 30°C		
	T ₁	=	the reverberation time, in seconds, of the empty reverberation room		
	T_2	=	the reverberation time, in seconds, of the reverberation room after the test specimen has been introduced		
	m_1, m_2	=	the power attenuation coefficient, in reciprocal metres, calculated according to ISO 9613-1:1993		
	A_T	=	The equivalent sound absorption area of the test specimen in square metres		
	S	=	the area, in square metres, covered by the test specimen		
	α_{s}	=	the sound absorption coefficient		

SPECIAL MEASUREMENT CONDITIONS

- -	
-	
-	
-	
n/a	

VAT: BE 0454.276.239 www.daidalospeutz.be





NOISE LAB TEST REPORT Number A-2022LAB-052-6-45019_E

RATING OF SOUND ABSORPTION

α_D PRACTICAL SOUND ABSORPTION COEFFICIENT

Frequency-dependent value of the sound absorption coefficient which is based on measurements on one-third-octave bands in accordance with ISO 354 and which is calculated in octave bands in accordance with the standard ISO 11654:1997.

The practical sound absorption coefficient, api, for each octave band i, is calculated from the arithmetic mean value of the three one-third octave sound absorption coefficients within the octave. The mean value is calculated to the second decimal and rounded in steps of 0,05 and maximized to 1,00 for rounded mean values > 1,00

α_w WEIGHTED SOUND ABSORPTION COEFFICIENT

The weighted sound absorption coefficient is determined as a single number value from the practical sound absorption coefficients from 250 Hz to 4000 Hz. The practical sound absorption coefficient is calculated according to ISO 11654:1997.

Single-number frequency-independent value which equals the value of the reference curve at 500 Hz after shifting is as specified in the standard ISO 11654:1997.

SHAPE INDICATORS, L,M,H

Whenever a practical sound absorption coefficient api exceeds the value of the shifted reference curve by 0,25 or more, one or more shape indicators shall be added, in parantheses, to the aw value.

If the excess absorption occurs at 250 Hz, use the notation L.

If the excess absorption occurs at 500 Hz or 1000 Hz, use the notation M.

If the excess absorption occurs at 2000 Hz or 4000 Hz, use the notation H.

NRC NOISE REDUCTION COEFFICIENT

The NRC is a single-number index determined in a lab test and used for rating how absorptive a particular material is. This industry standard ranges from zero (perfectly reflective) to 1 (perfectly absorptive). It is simply the average of the mid-frequency sound absorption coefficients (250, 500, 1000 and 2000 Hertz) rounded to the nearest 5%.

SAA SOUND ABSORPTION AVERAGE

NRC is being replaced by the Sound Absorption Average (SAA), which is described in the current ASTM C423-17. The SAA is a single-number rating of sound absorption properties of a material similar to NRC, except that the sound absorption values employed in the averaging are taken at the twelve one-third octave bands from 200 Hz to 2500 Hz, inclusive, and rounding is to the nearest multiple of 0.01.

The NRC and SAA results are not within the scope of the accreditation.

Test results related to tested object only. The test results should not be considered as material constants, the absorption depends not only on the material itself. The method of construction, the size of the material surface and its place in the room, affect the sound absorption characteristics of the test element.

ACCURACY

The accuracy of the absorption coefficients as calculated can be expressed in terms of repeatability of measured reverberation times (tests within one laboratory) and reproducibility (between various laboratories)

The expanded uncertainty under reproducibility conditions, U, is calculated in accordance to the standard ISO 12999-2 for the confidence level of 95%, used the coverage factor k=2

U = u*k

met u = uncertainty under reproducibility conditions

k = coverage factor (k=2 for a confidence level of 95%)

U = expanded uncertainty under reproducibility conditions

This standard specifies how to calculate:

- the uncertainty of sound absoption coefficients and equivalent sound absorption areas measured according to ISO 354
- the uncertainty of the practical and weighted sound absorption coefficients determined according to ISO 11654

The numbers given are derived form inter-laboratory measurements with different types of test specimens including suspended ceilings, mineral wool, foams.

Template: blanco_report_belac_ISO354_alpha v18_20220301

Report no.: A-2022LAB-052-6-45019_E

Daidalos Peutz bouwfysisch ingenieursbureau Vital Decosterstraat 67A - bus 1

B-3000 Leuven Belgium

VAT: BE 0454.276.239 www.daidalospeutz.be





Test date: 3/04/2023

NOISE LAB TEST REPORT Number A-2022LAB-052-6-45019_E

α_s

SOUND ABSORPTION COEFFICIENT

EN ISO 354:2003 Acoustics - Measurement of sound absorption in a reverberation room EN ISO 11654:1997 Acoustics - Sound absorbers for use in buildings - Rating of sound absorption

ISO 12999-2:2020 Acoustics - Determination and application of measurement uncertainties in building acoustics - Part 2: sound absorption

Identification number of test element: Name of test institute : Daidalos Peutz Laboratory of Acoustics, Hooglede, Belgium

V = Reverberation room: 298,3 m³ $S_{tot} =$ 279,9 m² Room conditions during measurements: Empty room With testelement

°C T = 17,3 17.3 Temperature: Atmospheric pressure: p = 102,7 102,6 kPa Relative humidity: $h_r =$ 58 54

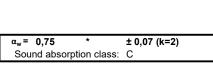
Type of test element: Plane absorber

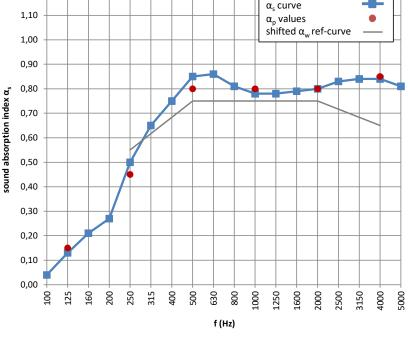
Construction characteristics: Mounting type in line with ISO354 Annex B: Type G mounting (hung parallel to the room surface)

12 56 m² Area of test element: 100 mm Total thickness: Number of layers, including air spaces: 2 The curtain is hung parallel to the room surface . Connection of layers:

1,20

f(Hz)	T ₁ (s)	T ₂ (s)	αs	±U (k=2)
50				
63				
80				
100	10,53	9,50	0,04	± 0,05
125	8,35	6,46	0,13	± 0,08
160	8,23	5,64	0,21	± 0,09
200	8,74	5,38	0,27	± 0,09
250	9,42	4,23	0,50	± 0,12
315	9,30	3,62	0,65	± 0,13
400	8,79	3,24	0,75	± 0,12
500	8,75	2,98	0,85	± 0,12
630	9,04	2,99	0,86	± 0,11
800	8,72	3,06	0,81	± 0,09
1000	8,84	3,16	0,78	± 0,09
1250	8,29	3,08	0,78	± 0,09
1600	7,28	2,89	0,79	± 0,09
2000	6,35	2,71	0,80	± 0,09
2500	5,30	2,44	0,83	± 0,08
3150	4,29	2,18	0,84	± 0,08
4000	3,33	1,89	0,84	± 0,08
5000	2,58	1,62	0,81	± 0,07
f(Hz)	α_{p}	±U (k=2)		





250 0,45 ± 0,09 500 0,80 ± 0.08 1000 0,80 ± 0,08 0,80 2000 ± 0,08 4000 0,85 ± 0.10

0.15

125

0,72 ** SAA = * It is strongly recommended to use this single-

0,7 **

number rating in combination with the complete sound absorption coefficient curve ** These results are not within the scope of the accreditation

NRC =

Requested by: Indetex,Rue du Mont Gallois 58,7700 Mouscron TESTELEMENT: (product name, for details see Annex 2)

Imola - 200% pleated - G100 mounting





NOISE LAB TEST REPORT Number A-2022LAB-052-6-45019_E

ANNEX 1: Description test items by manufacturer

The test sample description given by manufacturer is checked visually as good as possible by the laboratory. The correspondence between the test element and the commercialized product is the sole responsibility of the manufacturer

Imola - 200% pleated - G100 mounting

end use : drapery / curtains type of product : Dim out

composition: 100 % polyester FR

weight: 320 g/m² Thickness: 0,55 mm




photo : detail of the front and back side of the curtain





NOISE LAB TEST REPORT Number A-2022LAB-052-6-45019_E

ANNEX 2: Technical datasheet

www.daidalospeutz.be

The test sample description given by manufacturer is checked visually as good as possible by the laboratory.

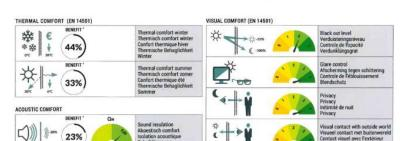
The correspondence between the test element and the commercialized product is the sole responsibility of the manufacturer

I M O L A

IMOLA

Dim out FR Recycled - 150 cm

		CHARACTERISTICS	EIGENSCHAPPEN	PROPRIÉTÉS	EIGENSCHAFTEN
	Dim out	Transparency level	Transparantie	Transparence	Transparenz
*	100% Pes FR	Composition	Samenstelling	Composition	Zusammensetzung
à	320 gr/m ²	Weight	Gewicht	Poids	Gewicht
*	0,55 mm	Thickness	Dikte	Epaisseur	Dicke
4 >	150 cm	Max. width	Max. breedte	Largeur max.	Max. Nutzbreite
0	M1	Flame retardant	Brandvrije Norm	Classement au feu	Schwerentflammbarkeit
\$	4 - 5 (ISD 105 802)	Light fastness	Lichtechtheid	Résistance à la lumière	Lichtechtheit
唐	warp: 295/inch - 75D Pes FR + 150D Pes FR weft: 101/inch - 300D Pes FR + 300D Pes FR	Weaving Construction	Weef Constructie	Construction tissage	Webkonstruktion
Ö	3-4 (ISO 105 CO4)	Colour fastness after washing	Kleurechtheid bij het wassen	Solidité des couleurs après lavage	Farbechtheit beim Waschen
		Washing instructions	Wasvoorschriften	Nettoyage	Pflegehinweis
**	1-2% (30°C) (EN ISO 5070 & EN ISO 6330) 2-3% (60°C) (EN ISO 5070 & EN ISO 6330)	Approx. shrinking possible	Mogelijke krimp	Rétrécissement possible	Ca. Schrumpfung möglich
(1)	a _w = 0,80 (EN ISO 354/EN ISO 11654)	Sound absorption	Geluidsabsorptie	Absorption du son	Schallabsorption
*	[10]	Thermal disinfection	Thermische desinfectie	Désinfection Thermique	Thermische desinfektion
	A	Applications - end-use	Toepassingen - eindgebruik	Applications - usage final	Anwendungen - Endverwendung
	Ç K H	Direction of use	Gebruiksrichting	Sens d'utilisation	Gebrauchsanweisung
	certificate available - certificaat beschikbaar - certificat disponible - zertifikat verfügbar	Sustainability	Duurzaamheid	Durabilité	Nachhaltigkeit
(6)	GRS certificate available - GRS certificaat beschikbaar - GRS certificat disponible - GRS zertifikat verfücibar	Recycled Yarns	Gerecycleerde garens	Fils recyclés	Recycelte Garne



Max. expected benefit with single glazing / Max. verwachte winst bij erkele beglazing / Bénéfice max. attendu avec simple vitrage / Max. zu erwartender Nutzen bei einfach verglasten Fenster

Template: blanco_report_belac_ISO354_alpha v18_20220301

Report no.: A-2022LAB-052-6-45019_E

www.daidalospeutz.be





NOISE LAB TEST REPORT Number A-2022LAB-052-6-45019_E

ANNEX 3: photographs of the test element or the test arrangement

Description of the assembly or drawing or photo

The curtain was hung draped parallel to one room wall surface on a curtain rail with 30 curtain hooks. For the draping 2 times more fabric was used than the finished width of the curtain (flow = 200%) The distance from curtain rail to the room surface was 100 for the type G-100 mounting The underside of the curtain just touched the floor of the measurement room.

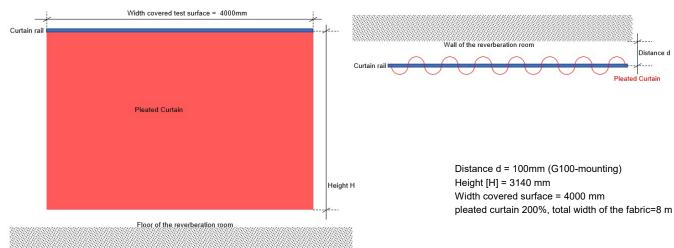
photographs: IMOLA - G100-mounting - 200%pleated







Report no.: A-2022LAB-052-6-45019_E



VAT: BE 0454.276.239 www.daidalospeutz.be





Report no.: A-2022LAB-052-6-45019_E

NOISE LAB TEST REPORT Number A-2022LAB-052-6-45019_E

ANNEX 4: Sketch of the test room

Daidalos Peutz Laboratory of Acoustics, Diksmuidesteenweg 17B/1, B-8830 Hooglede, Belgium

The test room was built and finished according ISO 354.

